
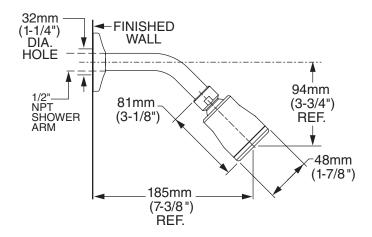
American Standard

FLOWISE® SINGLE FUNCTION WATER SAVING SHOWERHEAD

Style That Works Better

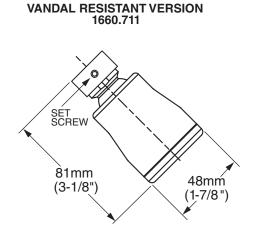


1660.731 Shown



MODEL NUMBER:

- □ 1660.731 FloWise[®] Water Saving Showerhead with Shower Arm & Flange
- □ 1660.710 FloWise[®] Water Saving Showerhead Only
- 1660.711 FloWise[®] Vandal Resistant Water Saving Showerhead Only



GENERAL DESCRIPTION:

Showerhead uses 40% less water than standard 2.5gpm showerheads. Showerhead rated at 1.5gpm/5.7L/min. maximum flow rate. Showerhead has single spray function using Turbine Technology. Pressure compensating flow control device. Vandal Resistant model includes tamper-proof metal sleeve with set screw to lock showerhead in place.

PRODUCT FEATURES:

Water Saving: Saves up to 40% in water usage.

Pressure Compensating Flow Control Device: Provides consistent flow over a wide pressure range.

Single Function: Showerhead provides drenching spray for full coverage of the user.

SUGGESTED SPECIFICATION

Showerhead shall save 40% in water usage. Showerhead shall always start at 1.5gpm/5.7L/min. Showerhead shall have a pressure compensating control device. Fitting shall be American Standard Model # 1660.7____.



Style That Works Better

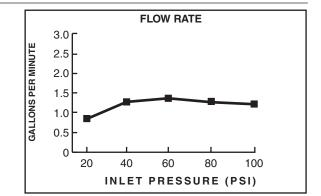
FLOWISE® SINGLE FUNCTION WATER SAVING SHOWERHEAD

CODES AND STANDARDS

These products meet or exceed the following codes and standards:

ASME A112.18.1 CSA 125.1





		Finish
Product		Polished Chrome
Number	Description	002
1660.731	FloWise [®] Water Saving Showerhead. With Shower Arm & Flange.	
1660.710	FloWise® Water Saving Showerhead Only.	
1660.711	FloWise® Vandal Resistant Water Saving Showerhead Only.	